USING PHI SIGMA PI'S

FALL 2023 RECRUITMENT TEMPLATES

Want to watch a tutorial on how to use these?

CLICK HERE!

Every template set contains Instagram stories,
 tabling flyers, fast fact cards, and sign-in sheets.























- P	EVENT: DATE:		
NO	NAME	PHONE NUMBER	EMAIL ADDRESS
1			
2			
3			
4			
5			
6			
7			
8			
9			
10			
11			

USING PHI SIGMA PI'S


FALL 2023 RECRUITMENT TEMPLATES

2.

Edit all text to reflect your Chapter's information and recruitment schedule.

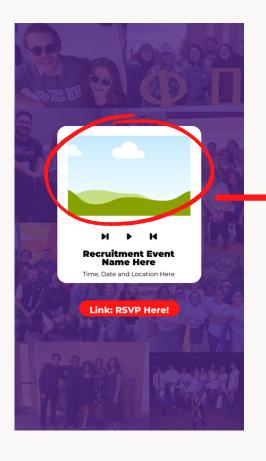






3.

Upload Chapter images and drag them into frames to personalize each graphic





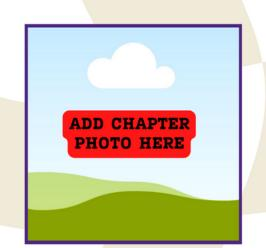
PHI SIGMA PI

CONTACT US:



@[ChapterInstagram]

edit: rsup to one of our events at phisigmapi.org/sehool



4.

Create a QR code linking to your Chapter's website

Find your Chapter's site


USING PHI SIGMA PI'S

FALL 2023 RECRUITMENT TEMPLATES

5.

Share content to social media and include your chapter website link or question stickers in all posts!





6.

Print tabling supplies. Check your on campus printing resources or look into your local Fed Ex, Office Max, etc.
Note: All tabling designs were created for standard 8.5x11 paper. Print two-sided and cut in half or quarters depending on your choice of larger or smaller cards!



